How to Write Your First Song in a Day: The Complete Guide

: The Power of Songwriting

Music has the power to move, inspire, and connect people. It can evoke emotions, tell stories, and create memories that last a lifetime. But what if you've always dreamed of writing your own songs but never knew where to start?



SONGWRITING:: How to Quickly Write Your First Song

in a Day

Screen Reader

★★★★★ 5 out of 5

Language : English

File size : 2695 KB

Text-to-Speech : Enabled

Enhanced typesetting : Enabled

Print length : 34 pages

Lending : Enabled



: Supported

In this comprehensive guide, we'll take you through the entire process of writing your first song in just 24 hours. We'll cover everything from finding inspiration to crafting catchy melodies and writing meaningful lyrics. Along the way, we'll introduce you to AI writing assistants that can help you overcome writer's block and streamline the songwriting process.

Step 1: Find Your Inspiration

Every song starts with an idea. It could be a personal experience, a story you've heard, or just a feeling that you want to express. The key is to find something that inspires you and that you feel passionate about.

Here are a few tips for finding inspiration:

- Keep a journal and jot down any thoughts, feelings, or experiences that might make good song topics.
- Listen to music that you love and pay attention to the lyrics and melodies that resonate with you.
- Read books, watch movies, or go for walks in nature to find inspiration in the world around you.
- Use AI writing assistants to generate ideas and explore different writing styles.

Step 2: Craft a Catchy Melody

A good melody is essential for a memorable song. It's what makes people want to hum along and sing your song even after they've heard it for the first time.

Here are a few tips for crafting a catchy melody:

- Start by humming or singing a simple tune that comes to mind.
- Experiment with different rhythms and notes to create a melody that flows well.
- Use a music theory app or website to help you understand the basics of melody writing.
- Al music generators can also help you create and refine melodies.

Step 3: Write Meaningful Lyrics

The lyrics of your song are just as important as the melody. They should tell a story, express a feeling, or convey a message.

Here are a few tips for writing meaningful lyrics:

- Use strong verbs and descriptive language to create vivid imagery.
- Don't be afraid to be personal and share your own experiences.
- Use rhyme and repetition to make your lyrics more memorable.
- Al lyric generators can help you find inspiration and generate unique lyrical ideas.

Step 4: Structure Your Song

Once you have a melody and lyrics, it's time to structure your song. This means deciding how you want to arrange the different sections of your song, such as the verse, chorus, and bridge.

Here are a few common song structures:

- Verse-Chorus-Verse-Chorus-Bridge-Chorus
- Intro-Verse-Chorus-Verse-Chorus-Bridge-Chorus-Outro
- Verse-Verse-Chorus-Verse-Bridge-Chorus-Verse-Chorus

You can also experiment with different song structures to create something unique.

Step 5: Record and Share Your Song

Once you're happy with your song, it's time to record it and share it with the world. You can record your song using a simple audio recording app on your phone or computer.

Here are a few tips for recording your song:

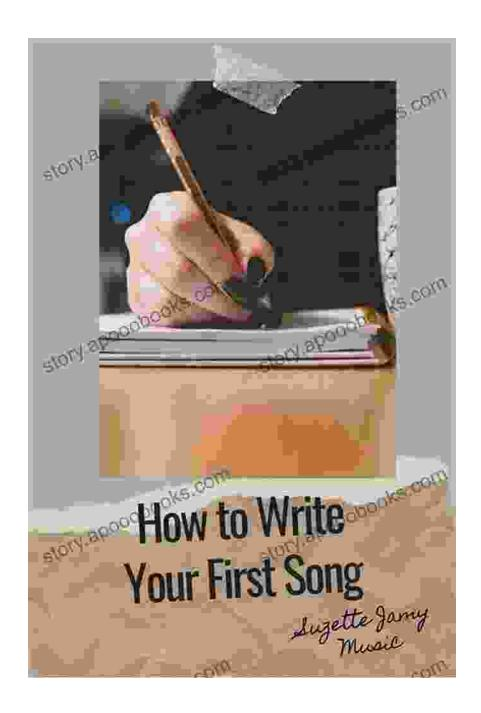
- Find a quiet place to record where you won't be interrupted.
- Use a microphone that will capture your voice clearly.
- Sing or play your song with confidence and expression.
- Al audio enhancers can help you improve the sound quality of your recording.

Once you've recorded your song, you can share it with your friends, family, or the world on social media or music streaming platforms.

: Embrace the Journey

Writing your first song can be a daunting task, but it's also an incredibly rewarding one. By following the steps outlined in this guide and leveraging the power of AI writing assistants, you can overcome writer's block, unleash your creativity, and create a song that you can be proud of.

Remember, the most important thing is to enjoy the journey and express yourself through the power of music. So grab your pen and paper (or your computer and AI assistant), and start writing your first song today!



Free Download your copy of "How to Write Your First Song in a Day" today!


SONGWRITING:: How to Quickly Write Your First Song

in a Day

★★★★ 5 out of 5


Language : English

File size : 2695 KB



Text-to-Speech : Enabled
Enhanced typesetting : Enabled
Print length : 34 pages
Lending : Enabled
Screen Reader : Supported





Unlock Your Inner Musician: The Ultimate Guide to Learning Guitar for Beginners

Embark on a Musical Journey Are you ready to embark on an extraordinary musical adventure? The guitar, with its enchanting melodies and rhythmic...



Quick Reference Guide To Percussion Instruments And How To Play Them

Unleash your inner rhythm with our comprehensive guide to the world of percussion instruments! Whether you're a seasoned musician or just starting your musical...